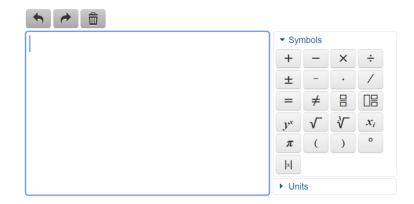
Equation Editor Guide for MCAS Grade 8 Science and Technology/Engineering (STE) Test

Some questions ask you to write your answers in a box like the one shown on the right. The box allows you to enter words, numbers, and symbols.

The box is NOT a calculator and does not compute answers. Entering your answer in the box is like writing numbers and equations using pencil and paper, but on a computer instead.

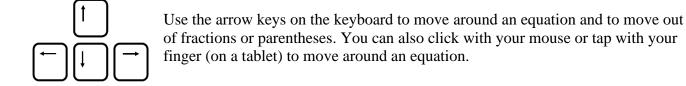


You can use the buttons to the right of the box when writing your answer. Click the blue arrow next to any tab (Symbols or Units) to see the buttons in the menu. You can click the blue arrow again to close the menu.

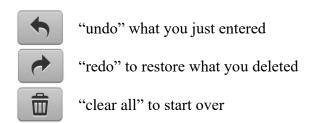
You can also use your keyboard to enter numbers, letters, spaces, and math symbols, however, not all math symbols are on the keyboard.

If you are using a tablet, press the "more symbols" button to show the two tabs on the right-hand side: Symbols and Units.

Moving Around or Changing Your Answer



These three buttons are useful for changing your answer:



Many symbols (such as \div , \times , -, +) typically appear between two numbers. You can change a symbol in your equation to another symbol by selecting it and pressing the button for the new symbol. To delete a symbol, use the backspace button on your keyboard.